SAM-System for Award Management





SAM – What is it and why do I need it?
FREE!

Updates/Changes to SAM

Optimize My SAM

Future Updates



What is SAM?

System for Award Management

The System for Award Management (SAM) is an official website of the U.S. government. There is no cost to use SAM. You can use this site for FREE to:

Register to do business with the U.S. government

Update or renew your entity registration

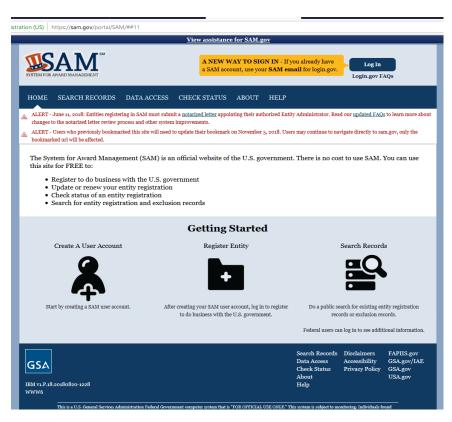
Check status of an entity registration

Search for entity registration and exclusion records



SAM

www.sam.gov



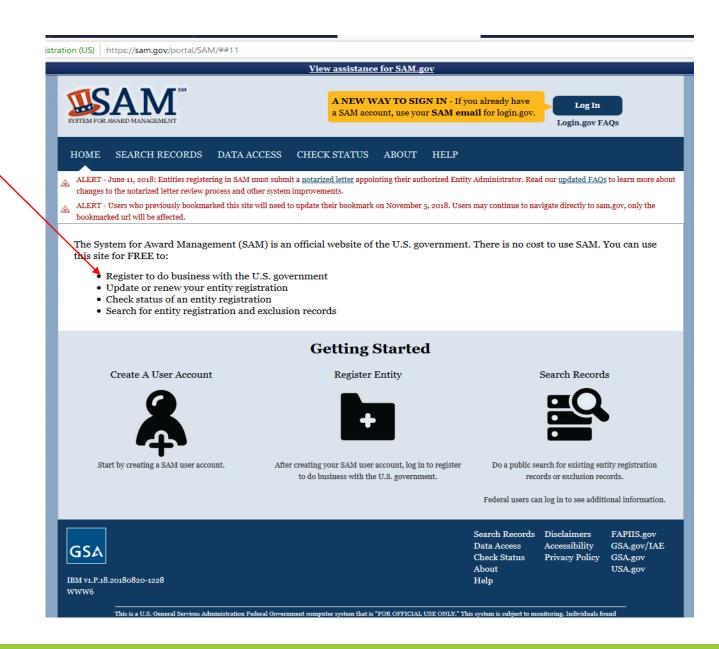
SAM IS FREE

Watch out for emails and phone calls from marketers. They will tell you that your SAM is incomplete, incorrect, expired, or about to expire and will want to charge to "assist".





Register to do "Business" with the Federal Government



SAM Updates and Changes



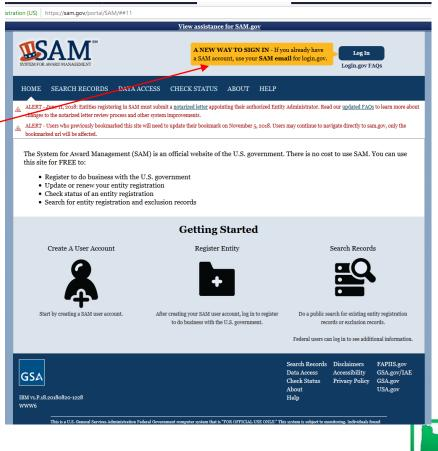


10/22/2018

Update #1

SAM implemented a new login process using login.gov

Login.gov is mandatory for all SAM users, new and existing





Login.gov

An official website of the United States government

PLAYBOOK *

HOME

Saving time and

and improving security.

login.gov handles software development,

security operations, and customer support.

This frees up government departments to

focus on their missions while reducing costs

money

ULOGIN.GOV



Simple, secure access to government services online

SECURITY DEVELOPERS

HELP .

MANAGE ACCOUNT

login.gov offers the public secure and private online access to participating government programs. With one login.gov account, users can sign in to multiple government agencies. Our goal is to make managing federal benefits, services and applications easier and more secure.



Simple and secure for the public

Because login.gov is a shared service, users need fewer passwords and learn fewer interfaces. Also, security experts protect one service instead of many. Dedicated teams of design and security experts also will continuously improve it.



Built cooperatively

login.gov works with the private sector and nonprofits to identify and implement best practices and new standards.

login.gov builds on groundwork laid by the National Institute of Standards and Technology, the Cybersecurity National Action Plan, and the <u>Federal Acquisition</u> Service.



10/22/2018

Know before you go... login.gov

Your email is used as your login – give this some thought

- Businesses with an existing SAM MUST know what email was used for the Entity Administrator
- You will need to verify your email
- You need access to your phone
 - You will be either called or texted with a PIN. You choose method. You will also be urged to print a Personal Key – 16 digit







10/22/2018

Logging Into SAM

What do you need to have in order to sign in?

- Every time you log into your account, you will need your email address, your password, and access to your phone
- After you have entered your email address and password, login.gov will send to your phone a security code, which you will need to enter into the security code field in order to be logged in securely



Update #2

Notarized Letter

How did the notarized letter review process change on June 29, 2018?

Answer:

Effective June 29, 2018, **all** non-Federal entities who create or update their registration in SAM.gov will **no longer** need to have an approved Entity Administrator notarized letter on file <u>before</u> their registration is activated.

Hint: This applies to you if your SAM.gov Purpose of Registration is either Federal Assistance or All Awards. Check SAM.gov to find your Purpose of Registration.

All non-Federal entities still must mail the original, signed copy of the notarized letter to the Federal Service Desk. Failure to do so within 60 days of activation may result in the registration no longer being active.



Notarized Letter

NOTE: GCAP has a template

Rules seem to change regularly

FSD has stated that the Notarized Letter is not required unless the entity received an email from SAM asking for the letter – this was the most recent response from the Federal Service Desk.

However, their website states: All non-Federal entities still must mail the original, signed copy of the notarized letter to the Federal Service Desk.



Optimize Your SAM

op•ti•mize

('pp tə maız)

v. -mized, -miz•ing. v.t.

1. to make as effective, perfect, or useful as possible.

2. to make the best of.



10 Points To Optimize your SAM

- Make sure your SAM is always accurate and up to date SAM expires once a year – know your expiration date if you have updates or changes be proactive – such as: banking information, POC, NAICS, average annual income, address, etc
- 2. Know what is in YOUR SAM MPIN, NAICS, Certifications? What is in YOUR SAM?
- Make it ALL match OR Corporate Division, D & B and SAM must match – mandatory

GCAP has a hotline to D & B – we can assist with expediting changes



Optimize your SAM

- 4. Representations and Certifications Do not guess, ask GCAP
- Points of Contact POC
 Unless it is you, give this some thought
- 6. DSBS Very important part of your SAM registration GCAP can review and assist with this
- 7. Review your SAM for accuracy Are you a small business. If not, why?



Optimize Your SAM

8. GCAP advises that you make your SAM public information viewable:

What is the "SAM Search Authorization" in SAM, and how is it used?

Answer :

When you choose not to provide SAM Search Authorization, your entity management registration information will not be visible to the public. Choosing not to provide authorization to have your entity included in the SAM public search may result in a reduction in Federal Government business opportunities. Subcontractors who choose this option will also not be visible to prime contractors. However, entities that have not provided SAM Search Authorization will still be visible to users with For Official Use Only data access, which includes all federal government users.

NOTE: If you are an SBA certified HUBZone or 8A firm (or applying for one of these certifications), your company's information must be displayed in the SAM Public Search.

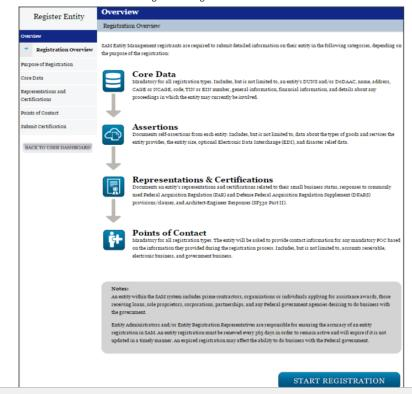


9. Complete All Sections of Your SAM





Figure 4.2: Registration Overview





10. Search and Track Your SAM

Figure 4.63: SAM Status Tracker Tool

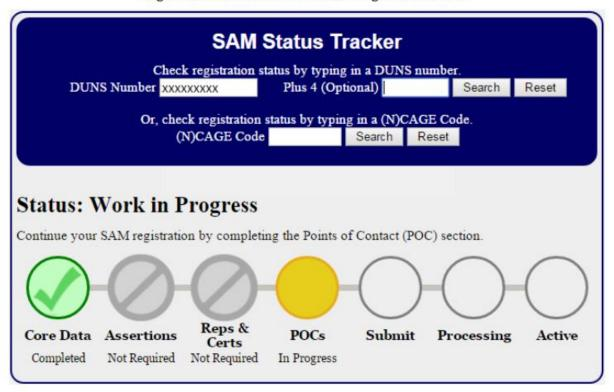
HOME SEARCH RECORDS I	DATA ACCESS CHECK STATUS ABOUT HELP
Learn About Registration Status	SAM Status Tracker
How do I start a registration?	Check Entity Registration Status
What is Draft status?	Page Description
What is Work in Progress status?	You can quickly check an entity's registration status in SAM by entering a DUNS Number or CAGE Code. The SAM Status Tracker will show you the current status of that entity's most recent record, as well as tell you what steps are
What is Submitted status?	left to complete based on why they are registering. The SAM Status Tracker only returns the registration status for publicly-searchable registration records. If you are a Federal government user, please log into SAM and use the Search Records link in the main navigation menu to view registrations or data that are not publicly available.
What is Active status?	
What is Expired status?	
What If?	Use the SAM Status Tracker Now Check registration status by typing in a DUNS Number.
What if my entity fails TIN validation?	DUNS Number Plus 4 (Optional) Search Reset Or, check registration status by typing in a CAGE Code. CAGE Code Search Reset
What if my entity fails CAGE Code validation?	

The SAM Status Tracker uses seven circles to represent the registration process: Core Data, Assertions, Reps & Certs, POCs, Submit, Processing, and Active. Visual indicators in the circles, text underneath the circles, a status message in bold above the circles and user messaging combine to give the registration status.



Status Tracker

Figure 4.64: SAM Status Tracker - Registration Status







Your SAM of the Future

10/22/2018

SAM, Coming Soon...

https://beta.sam.gov/

What does this mean to you?

Keep your original website passwords up to date! This helps ensure a smooth transition. You will be able to migrate or request roles as the original web sites are retired. Watch for each original website's transition to know when to set up your roles here.

I have an account at an original website (e.g., SAM, FBO, CFDA, FPDS). Do I need to sign up on this site? Yes, you do need to sign up. If you create an account here, you will be able to migrate roles from the original websites or request a new role. Sign up or sign in. Then go to your user profile to get started.



Replacing DUNs

There is a solicitation out now to replace the DUNS #

What does this mean to you?

Well...we aren't sure yet. But we will keep our clients posted. Surely the incumbent, Dun & Bradstreet will submit a proposal, and should they be awarded, the transition may be very smooth. Should a different business be awarded, we will be trained and share with our clients



Meet SAMMI

The Unique Entity Identifier in the System for Award Management (SAM) is currently the Data Universal Number System (DUNS®) number with which entities register . The unique entity identifier is tied in SAM to the legal Entity name, 'doing business as' name, and the physical address that corresponds to it. Entities awarded Federal procurement and grants actions, with limited exceptions, are required to register in SAM. The information from SAM is used throughout the government, to include all aspects of the procurement and financial assistance processes.

The government will be transitioning away from the DUNS numbering system to a new government owned unique entity identifier (UEI). The new SAM Managed Identifier (SAMMI), will be used within SAM and the Integrated Award Environment (IAE) as a primary key to identity every existing and new entity within SAM.gov. IAE recognizes that a change to any new unique entity identifier will require a significant transition in IAE and downstream systems. To enable a successful transition to the SAMMI while minimizing the impact to Government operation, IAE has planned for an extensive transition period and anticipates transition to the new UEI be completed by 2020



SAM Registration Requirement Change

Effective Oct. 26, you must be registered in SAM before you submit a federal bid, proposal or quote

That latitude goes away on October 26, 2018. On that date, FAR Subpart 4.1102 is officially amended to require all entities (i.e., vendors, including joint ventures) to be registered in SAM at the time they submit an offer (a bid or proposal) or submit a quotation to a federal agency. In essence, vendors who are not registered in SAM are ineligible to submit offers or quotes – effective October 26, 2018.

Keep in mind that the SAM registration process can take time to complete. If you're planning to compete for a federal contract in the future, you should complete your SAM registration as far in advance as possible. And, if you are already registered in SAM, remember that your SAM registration must be renewed at least annually – and renewed whenever any part of your registration needs to be updated.







